

Welcome to Senior Tech Tuesdays

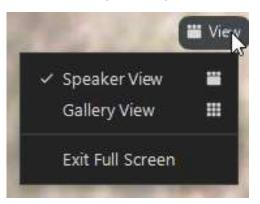
With Don Frederiksen

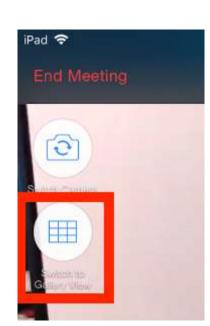
Zoom Setup

Zoom Speaker View

Computer iPad

or laptop







Tuesday's Focus

- The iPhone has a Great Camera
- ➤ Basic Camera Functions
 - ► Launching the Camera App
 - ➤ Releasing the Shutter
 - **≻**Timer
 - **>** Burst Photos
- **Accessories**
- Better iPhone Photography
- ≥What's Next

Senior

Our Learning Tools

- Zoom and Screen Share
- Slides Downloadable from class page
- Demonstrations
- Your Questions
 - "Hey Don" or Chat
 - Email: don@SeniorTechClub.com
- Online Class Page at: Links.SeniorTechClub.com/STT10
- Tuesdays Page for Future Topics Links.SeniorTechClub.com/tuesdays



Frequently Used Professionally on Photos, Videos and Broadcasts











Al Roker – Today Show

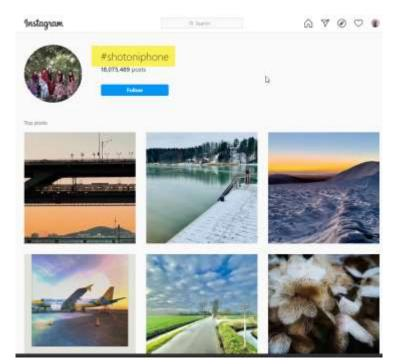


Just Sam American Idol Winner – Remote Setup





Instagram – Search #shotoniphone Inspiration





Get Beyond Point & Click



Launching The Camera App





Launch the Camera App


- 1. Tap on Camera App icon
- 2. Long Press for Shortcuts





Launch the Camera from the Lock Screen

1. Long Press Camera icon on Lock screen



2. Swipe Left



From the Control Center

Tap Camera icon

Long Press on the Control Center



Ask Siri

- Take a Photo/Picture
- Take a Selfie




In an App

Look for a Camera icon in apps like:

- Messages
- Notes
- Social Media



Eight Ways to Release the Shutter



- 2. Volume Buttons
- 3. Earbud Volume Buttons
- 4. Apple Watch
- Accessory



Eight Ways to Release the Shutter

- 6. Burst Photos
 - Press and Hold Shutter
 - iPhone 11 +
 - Swipe (Shift) Shutter to Left
- 7. Timer
 - Older iPhone: Tap
 - iPhone 11+ : Tap ^ then
 - Chose 3 or 10 secs
 - Tap Shutter to start timer



Eight Ways to Release the Shutter

- Quick Take Video (iPhone 11+)
 - In Photo mode, Touch & Hold Shutter to take quick video

Slide Shutter to right for handsfree recording with both Record and Photo button



Useful Accessories

Accessories that I use and Recommend

- Tripods
- Device holders
- Remote Shutter





Better iPhone Photography

The best way to hone your skills is to practice. A lot. Shoot as much as you can — it doesn't really matter what.

Delete what you don't keep



Homework Assignment

Capture Daily Moments at Home

Experiment with different Camera launch and Shutter approaches

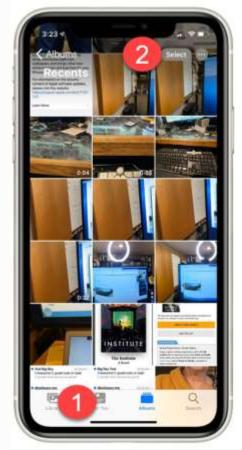
Optional - Send your favorite to: Photos@SeniorTechClub.com

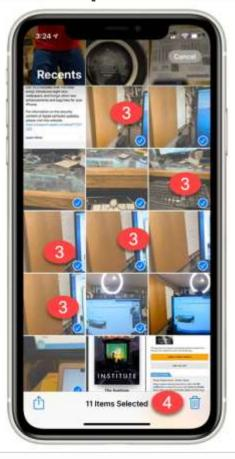
Submitted photos will be published on our class gallery. Include a quick note about what you learned or discovered.





Delete Multiple Photos











Follow-up Questions? questions@SeniorTechClub.com

More Information & Download links.SeniorTechClub.com/Tuesdays



Next Online Sessions

Tuesday 1/19/21 10 AM CDT Topic: A Tour of the Camera App

Future Session Information links.SeniorTechClub.com/Tuesdays



Stay Well
Watch your Distance
Wash Your Hands
Keep Learning